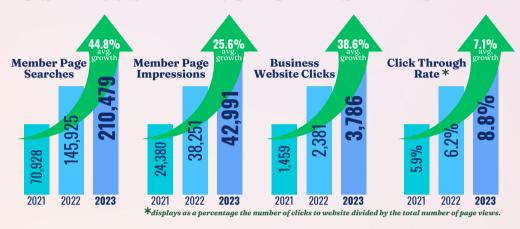
2023 FAUQUIER CHAMBER OF COMMERCE

All Membership Impact Report



MEMBER BUSINESS DIRECTORY STATS

The performance of our member's directory pages continues to show significant gains in awareness & engagement. We remind members to ensure their pages represent their desired brand identity.



(G)

MEMBER DIRECTORY PAGE OPPORTUNITIES



DON'T MISS THIS OPPORTUNITY!

For the small fee of

Give us a call or visit the members only page on our website to order your review.

and for an additional

you can get a comprehensive analysis of your directory page as well as recommendations on how to improve it to gain more awareness and engagement.

Chamber staff will implement any and all changes including those that were recommended.

2023 FAUQUIER CHAMBER OF COMMERCE

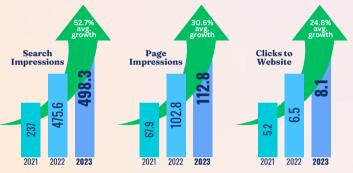
All Membership Impact Report continued



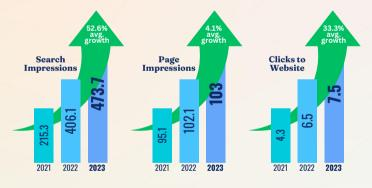
MEMBER DIRECTORY PAGE ACTIVITY

Data represents the average number of searches, impressions and web clicks per active member during each year of the six top categories by active membership counts.

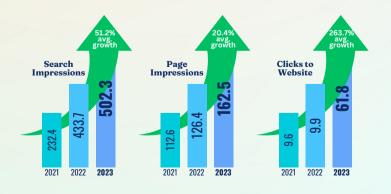
NON PROFIT ORGANIZATIONS



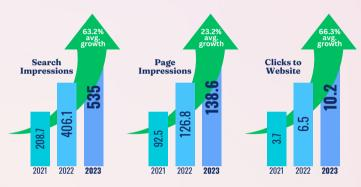
REAL ESTATE & REAL ESTATE SERVICES



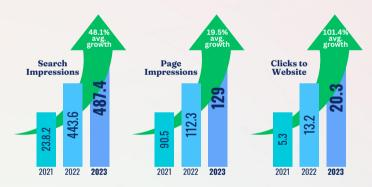
HEALTHCARE & SERVICES



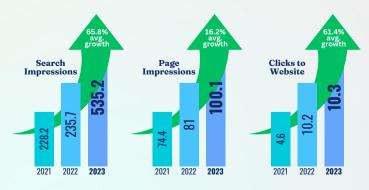
FINANCIAL & INVESTMENT SERVICES



ACCOUNTING & BUSINESS MANAGEMENT SERVICES



CONTRACTORS & CONSTRUCTION



Want to see how your business page has performed? Let us know and we'd be happy to show you.

2023 FAUQUIER CHAMBER OF COMMERCE

All Membership Impact Report continued



SOCIAL MEDIA PERFORMANCE

Our social media strategy continues to drive awareness and engagement of our members and their businesses. Below showcases the growth of all outlets over the previous 12 months.

	Rea	ach	Visits		Reactions	
f	90,878	† 148.8%	12,596	\$\overline{\psi}\$ 405.1%	363	205.1%
O	1,632	4 3.7%	452	34.2%	102	
in			319	1 .9%	325	2.2%



MEMBER BUSINESS REFERRALS

The Chamber records two types of referrals. Those that staff provides to a member and those that are generated when a visitor requests to be contacted by a

member. Visitor generated requests are screened by staff for appropriateness prior to being released to the member.

to the member.	Generated	Generated	
2022	47	115	162
2023	61	148	209

Staff



All Active Members

If your business has an upcoming event, there is value in posting it to the Chamber calendar to increase awareness and engagement. With each event receiving an average of 71 views in 2023, you can be sure events posted will be seen!



Visitor